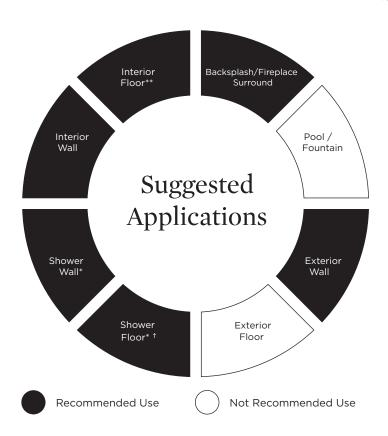


### WATERWORKS

# Disc

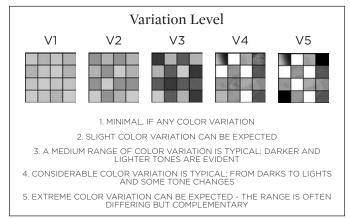


## **Application Notes**

- \* Suitable for use in wet environments, including steam showers, if properly installed, sealed, and maintained
- \*\* Suitable for residential floors only
- † Suitable for mosaics only

## Installation / Maintenance

- WATERWORKS ASSUMES NO RESPONSIBILITY FOR INSTALLATION
- Installation constitutes acceptance.
- Tile should be installed by a licensed and experienced tile setter.
- Refer to TCNA (Tile Council of North America) or ANSI standards for installation guidelines.
- All tile must be inspected PRIOR to installation.
- Dry lay tile prior to installation to allow for blending of color variation.
- Seal grout after installation and maintain regularly.



## PLEASE REFER TO COLLECTION TEARSHEET FOR VARIATION LEVEL BY COLOR.

# SAMPLING IS RECOMMENDED TO UNDERSTAND VARIATION OF MATERIAL

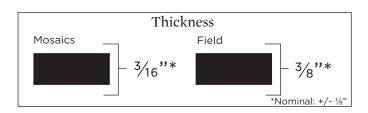
#### **Product Variation**

Color and textural variation is an inherent characteristic of our porcelain tile and should be expected. Refer to our color variation ranking for further details. Please inquire for additional information.

## Custom Opportunities Available

Minimums and extended lead-times may apply.

Please contact your local Waterworks showroom or our direct sales team at 800.899.6757.



Suggested Grout Lines

1/16" - 1/8"

or per mosaic sheet