RIVERUN RRLS20

Riverun Gooseneck Lavatory Faucet with Two-Tone Tri-Spoke Handles



TECHNICAL DETAILS

Deck Thickness Maximum: 1 13/16" Deck Thickness Minimum: 1/4" Drain Depth Maximum: 2" Drain Depth Minimum: 3/8" Drain Hole Diameter: 1 1/2" Drain Style: Push-Touch Fittings Hole Diameter: 1 3/8" Handle Spread Maximum: 12" Handle Spread Minimum: 8" Handle Turn Angle: Quarter Turn Inlet Connection Size: 1/2"

Inlet Connection Type: Male with Supply Nut

Inlet Supply Spread Maximum: 12" Inlet Supply Spread Minimum: 8" Number Of Holes: Three Hole Primary Material: Brass

Restricted Maximum Flow Rate: 1.2 gpm

Spout Swivel: N

Valve Material: Ceramic

Water Pressure Maximum: 85.0 psi Water Pressure Minimum: 20.0 psi Water Pressure Recommended: 45.0 psi

SHOWN IN RIVERUN GOOSENECK LAVATORY FAUCET WITH TWO-TONE TRI-SPOKE HANDLES | RRLS20

INSPIRATION CODES & STANDARDS

This new American classic was designed with simplicity in mind. Featuring streamlined forms and honest details, it?s the epitome of quiet elegance.

PRODUCT FEATURES

Features Two-Tone Tri-Spoke Handles

Includes a Universal Push Touch Drain sized to fit US and Euro sink drain openings

Stocked in Nickel/Matte Black and Brass/Matte Black

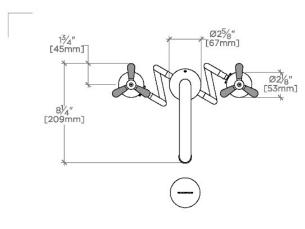
Available in 1.2gpm (4.5L/min) flow rate

CERTIFICATIONS

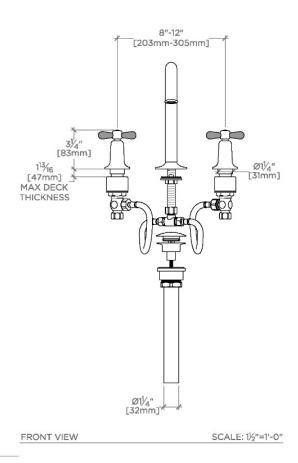
PRODUCT (NOTES)

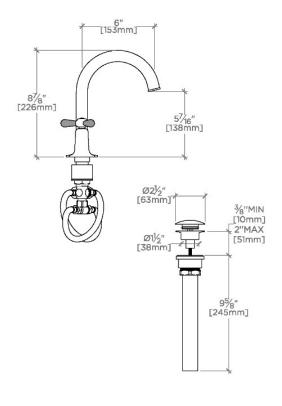
RIVERUN RRLS20

Riverun Gooseneck Lavatory Faucet with Two-Tone Tri-Spoke Handles



TOP VIEW SCALE: 1/2"=1'-0"





SIDE VIEW SCALE: 11/2"=1'-0"