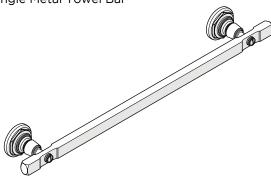
## Installation Guidelines

# **STYLE No.** RWRH01 **STYLE No.** RWTB01 Towel Ring

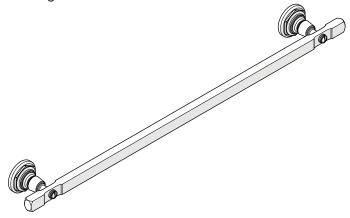




**STYLE No.** RWTB18 18" Single Metal Towel Bar



**STYLE No.** RWTB24 24" Single Metal Towel Bar



#### **SPECIFICATIONS:**

Length From Centers (LDTB18 ONLY): 18" [457mm] Length From Centers (LDTB24 ONLY): 24" [610mm]

### **IMPORTANT**:

- > To ensure this product is installed properly, you must read and follow these guidelines.
- > The owner/user of this product must keep this information for future reference.
- Product should be on-site prior to rough-in. This allows the installer to visualize the installation and verify the center spread.

- > This product must be installed by a professional licensed contractor.
- > Inspect this product to ensure you have all the parts required for proper installation.
- Use only a strap wrench or protected/smooth-jaw wrench on any finished surface.
- > The use of certain plumber's putty may stain stone or tile surfaces.

#### **ROUGH-IN:**

- 1. Dry fit the product to the mounting wall and mark the ideal location, making sure it is level.
- Refer to Figure 01 for Steps 2 4.

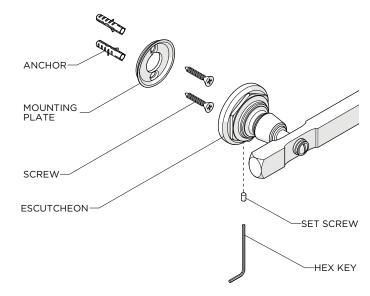


FIGURE - 01 (RWTB18 SHOWN)

- Loosen the SET SCREW(S) on the ESCUTCHEON(S) to remove the MOUNTING PLATE(S) using a 2.5mm HEX KEY.
- Install the MOUNTING PLATE(S) using the ANCHORS and SCREWS provided at the location(s) marked during Step 1.

**NOTE:** Ensure the MOUNTING PLATES for the TOWEL BAR(S) are level and at the correct center spread.

- 4. Slide the ESCUTCHEON(S) over the MOUNTING PLATE(S) and securely tighten the SET SCREW(S) using a 2.5mm HEX KEY.
- If further assistance is required, please contact Product Support at 1-800-927-2120 (8am-6pm EST).
- Refer to the separate Service Parts Documents for available replacement parts.

These guidelines have been prepared for the professional contractor to aid in the installation of:

R.W. ATLAS SINGLE HOOK (STYLE No. RWRHOI). TOWEL RING (STYLE No. RWTBOI), 18" SINGLE METAL TOWEL BAR
(STYLE No. RWTBI8), AND 24" SINGLE METAL TOWEL BAR (STYLE No. RWTB24).

All dimensions are based on original specification and are subject to change and variation.

Please consult your Design Associate for current specifications.

WATERWORKS