

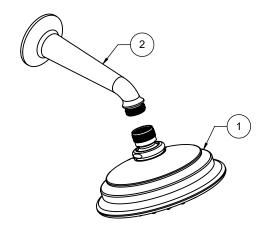
### <u>Monterey</u>™

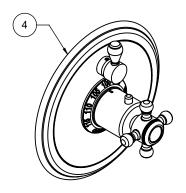
### StyleTherm® 1/2" Thermostatic Shower System

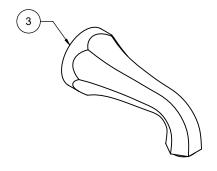
KT04-47.FR

"ZZ" denotes finish, "FR" denotes flow rate

Item	Model	Description	Links
1	SH-073.FR-ZZ	5-5/8" Multi-Function Showerhead	Specification Sheet
2	SH-01.6-ZZ	One Piece 6" Shower Arm & Flange	Specification Sheet
3	TS-47-ZZ	Wall Tub Spout	Specification Sheet
4	TO-TH1L-47-ZZ	StyleTherm® Trim Only with Single Volume Control	Specification Sheet









### <u>SHOWERHEAD</u>

#### 5-5/8" MULTI-FUNCTION TRADITIONAL

#### Features

- 1/2" FIP inlet
- 3 function: rain, air & massage
- Self-cleaning rubber jets Solid brass pivot ball & body
- 5-5/8" diameter, gray face Available in 28 finishes including 13 PVD finishes
- Replace .FR with desired max flow rate: SH-073.25 for 2.5 gpm SH-073.20 for 2.0 gpm SH-073.18 for 1.8 gpm

SH-073.25 SH-073.20 SH-073.18

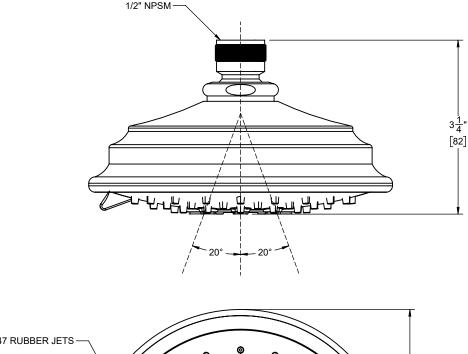


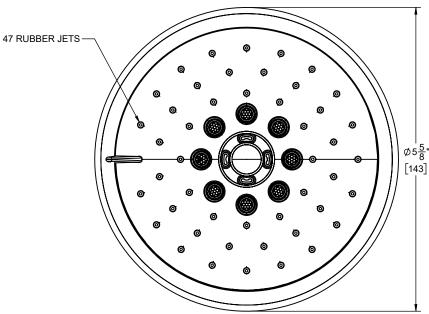


#### Codes/Standards

Product meets or exceeds the following:

- ASME A112.18.1/CSA B125.1
- CEC (1.8 gpm) DOE (2.5, 2.0, & 1.8 gpm) Commonwealth of MA
- EPA WaterSense Showerhead (2.0 gpm)





**DIMENSIONS SHOWN TO NEAREST 1/16"** [DIMENSIONS SHOWN TO NEAREST 1MM]

SPECIFICATION SUBJECT TO CHANGE WITHOUT NOTICE

One Piece 6" Shower Arm & Flange

#### **Features**

- Available in 28 finishes including 13 PVD finishes
- All brass construction



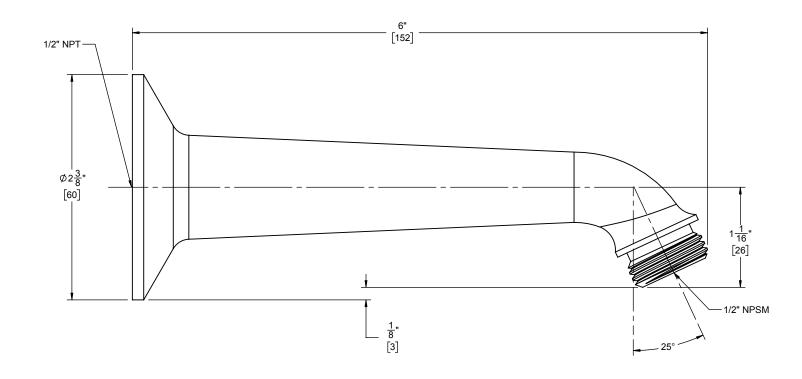
#### Codes/Standards

Product meets or exceeds the following:

ASME A112.18.1/CSA B125.1



SH-01.6





## <u>Monterey</u>™

Tub Spout

#### **Features**

Available in 28 finishes including 13 PVD finishes

- · All brass construction
- 16gpm (60.6 L/min) max flow rate at 60 psi
- For use with StyleTherm, 3-VR, or 2-VR valves

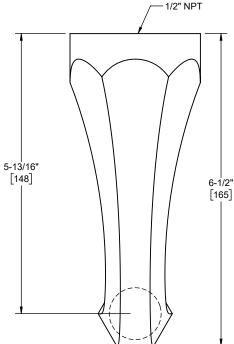
### **Codes/Standards Applicable**

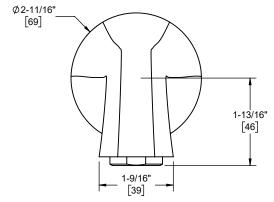
Product meets or exceeds the following:

ASME A112.18.1/CSA B125.1









Through-Hole Specifications			
Min	Recommended	<u>Max</u>	
Ø1"	Ø 1-1/4"	Ø1-9/16"	
[25]	[32]	[40]	

Dimensions are inches, rounded to 1/16" [Dimensions in brackets are mm, rounded to 1mm]



# StyleTherm<sup>°</sup>

1/2" Thermostatic Valve w/ Single Volume Control Trim Only

#### **Features**

- · Over 30 finishes including 12 PVD finishes
- · All brass construction
- Contemporary or traditional faceplate Engraved brass temperature ring
- 100°F safety stop button with manual override
- Contemporary or traditional volume control handle
- Handles to match all California Faucets series See www.calfaucets.com for complete selection

#### **Codes/Standards Applicable**

Specified model meets or exceeds the following:

- ASME A112.18.1-2005/CSA B125.1-05
- ASSE 1016
- ADA (with lever handles)
  Listed IAPMO/ UPC<sub>®</sub>







XX = Series Handle

